ROOF LANTERNS & ROOFLIGHTS



CONTENTS

SKYPOD LANTERN ROOFS

SKYPOD PLUS LANTERN ROOFS

LUMA FLAT ROOFLIGHTS 16

Make the most of the watural light

Create your dream extended living space with our rooflights and lanterns.

Maximize the potential of your room with the addition of a lantern roof or rooflight from Eurocell.

Featuring clean lines, modern aesthetics, and unimpeded views, our precision crafted Luma and Skypod options boast a variety of frame and glass selections, accompanied by a reassuring 10-year guarantee.

Whether you're looking to flood your space with natural light, or seamlessly blend indoor and outdoor living, Skypod and Luma offer unparalleled solutions.

Join us on a journey to discover how these exceptional products can unlock the full potential of your home, creating spaces that reflect your lifestyle and adds value to your home.





1 aspirational Living spaces

Go large to create an impressive feature on your flat roof – maximising the natural light in your room

Make your home



Imagine creating a stylish new living space that's flooded with natural light. Imagine an inspiring contemporary design feature that will not only enhance your lifestyle but add value to your home too. Some would call it the 'wow' factor. We call it Skypod – an innovative pitched lantern roof range that's been created for today's style-conscious homeowner.

The Eurocell Skypod pitched lantern roof system enables you to create an eye-catching, contemporary feature that floods the interior of a property with natural

light. It brings life and freshness to uninspiring flatroofed buildings, and makes a stunning alternative to conventional conservatory roofs.


Skypod lantern roofs add height, light and volume to any living space. They are the perfect choice for a wide range of refurbishment, extension or new-build projects – including reception areas, classrooms, orangeries, kitchen-diners and garage conversion

 $\mathbf{1}$

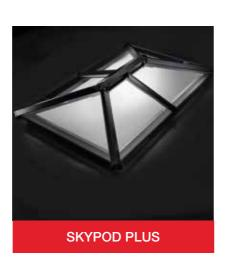
skypod LANTERN ROOFS

Styles to suit

Skypod is available in a wide range of sizes and styles, so you can create a lantern roof that complements the individuality of your home. Skypod is suitable for a wide range of projects such as flat-roofed extensions, orangeries, new builds, kitchen-diners and garage conversions. Go large to create an impressive feature on your flat roof – maximising the natural light in your room.







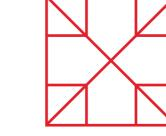
Choose your size and style



Up to 1.5m x 2.75m









A perfect 8gware

The alternative to a single span rectangular rooflight, our square lantern roof offers perfectly balanced sightlines and, thanks to its simple 4-hip design, higher levels of natural light than conventional designs of the same surface area. Because it can be produced in sizes right down to 0.5m× 0.5m, this means that even the smallest flat roofs can still benefit from day long natural light.





Skypod Lantern Roof square shaped in Anthracite Grey

Whatever the size, Skypod squares up

Whether you're looking for a small rooflight or large gazebo-style lantern roof, there's a solution for you. Our dedicated frame system means that rafter bars line-up perfectly, whatever the size.

Perfect for home extensions

Looking to extend? Make a stunning feature of a flat roof with Skypod.


Skypod Lantern Roofs square shaped with White interior



Up to 1.5m x 7.45m



Up to 2.75m x 8.7m



Up to 2.75m x 2.75m

Up to 1.5m x 1.5m

skypod plus

The easy way to add more

class to your glass roof

Skypod Plus has been designed with a premium frame that looks great, is high quality and easy to install.

Available in black, white and grey This sleek, modern lantern roof has been designed to meet the demands of design-conscious buyers.

If you want to let more natural light into your flat roof extension or garage conversion, but also want a contemporary design that works in harmony with your living space, then Skypod Plus is the perfect solution.

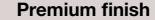




premium finish







Because we've used an aluminium frame and aluminium ridge and top rafter cappings, Skypod Plus offers a premium quality finish, for years of faithful service.



Multiple design options

Eurocell Skypod Plus is available in a range of stylish options, helping you make light work of the most demanding design and installation requirements

COLOUR YOUR WORLD

Colour your world

with a choice of contemporary 2 traditional styles

Skypod frame colours



White interior





GOLDEN OAK

White interior





White interior





GREY

White interior





GREY

White interior





GREY Anthracite

Grey interior

Skypod Plus frame colours





















WHITE White interior

* BLACK AND GREY INTERNAL FINISHES ON SKYPOD PLUS ARE PRODUCED BY A SPRAYING PROCESS

Grey interior*

Glass colours

Now you can create a lantern roof that complements the individuality of your home with our range of glass colours. Self-cleaning, temperature controlled glass is included as standard.





BLUE





BRONZE



AQUA

INSTALLATION

Skypod has been designed for fast, accurate, simple installation. Everything is pre-cut and all screw holes are pre-drilled.

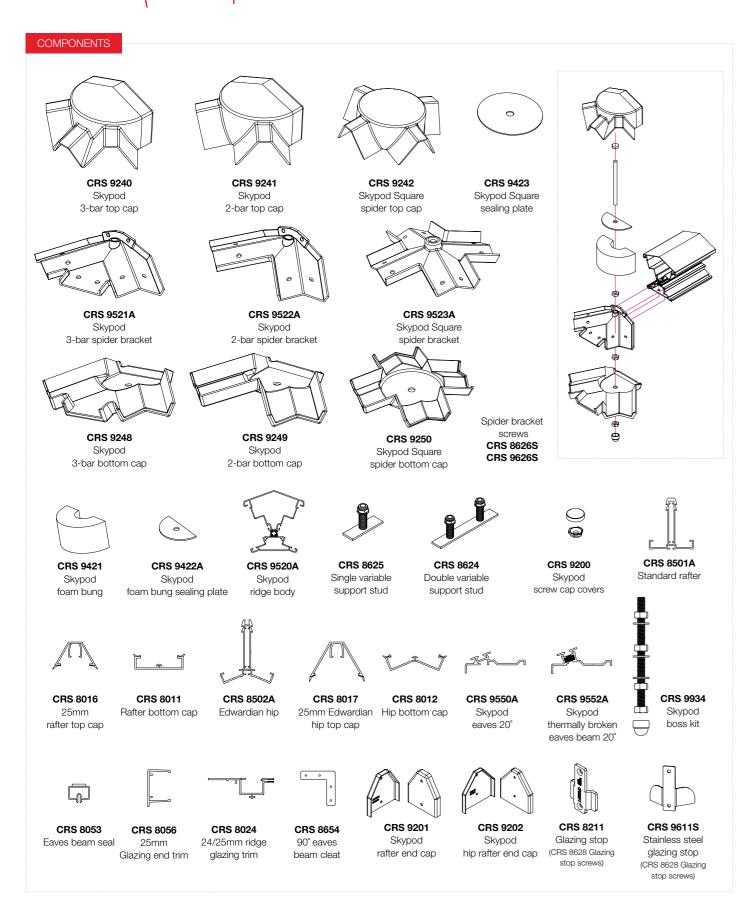
This ensures installers can provide a precision-fitted watertight lantern roof, while making the job as quick and easy as possible. What's more, the architectural design means there are no fussy ridge crestings or finials to fit, giving you the ultimate in clean sight-lines. A unique ridge end cover cap completes the sleek appearance.

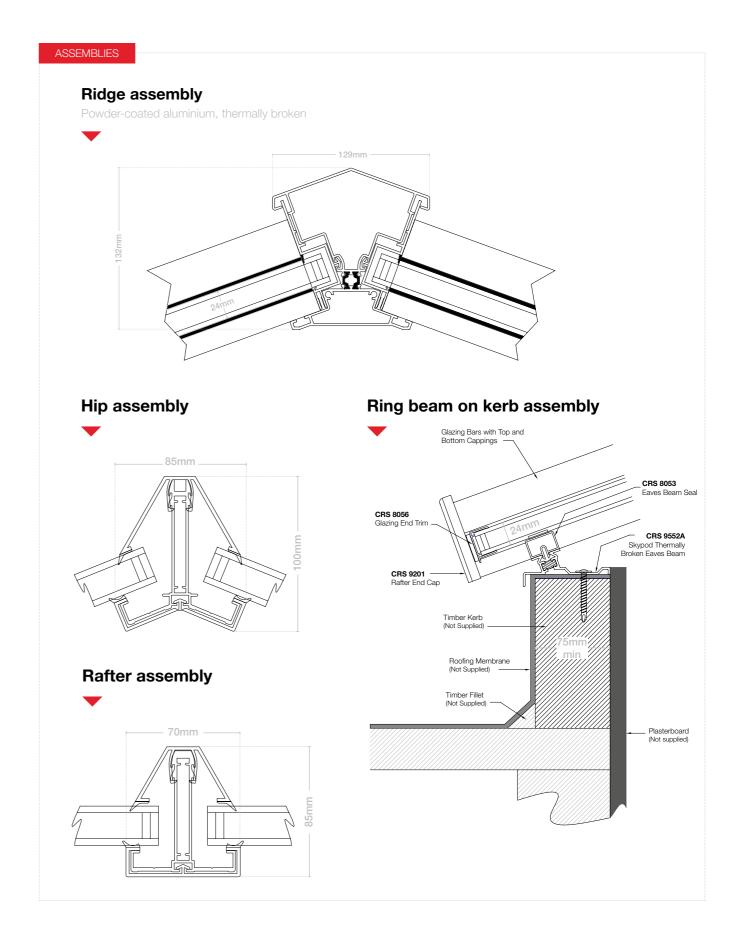


SKYPOD TECHNICAL INFORMATION

skypod

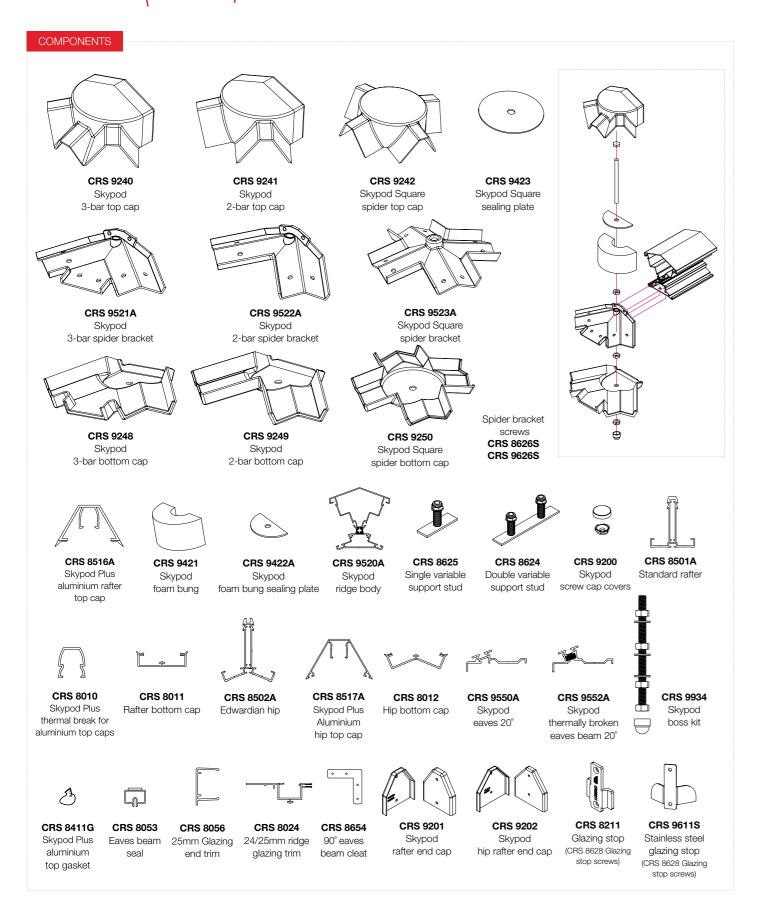




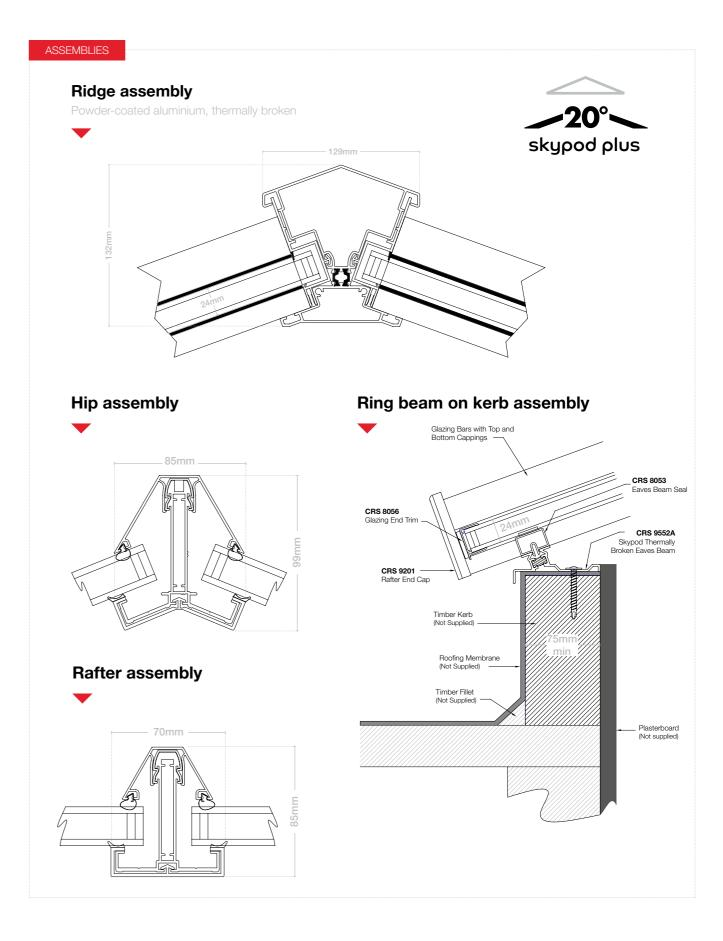


SKYPOD PLUS TECHNICAL INFORMATION

Compronent 8



skypod plus





They're the perfect way to flood your home with natural light. So, whether you're planning a new flat roof extension or want to breathe life into an existing one, adding Luma flat rooflights will totally transform the space.

At Eurocell, we believe you should never have to compromise on quality or performance when you make improvements to your home. That's why innovation is at the heart of our Luma flat rooflights. We've built-in exclusive, market-leading features that come as standard to bring you a premium-quality product that performs excellently.

flatroof option



luma FLAT ROOFLIGHTS

Thermally broken and glazing options

for excellentenergy efficiency

Luma's aluminium frame has an integrated thermal break, which reduces heat transfer. And it's available in double-glazed and triple-glazed options, with U-values of 1.3 W/m²K for double and 0.92 W/m²K for triple-glazed. So, you'll stay cool in summer and warm in winter and save money on energy bills.




Tinted laminated glass options

Luma is available with either neutral, clear or blue tinted glass. Tinted glass still allows the light to flood in but reduces uncomfortable glare when the sun hits the glass.

Secured from the inside

Interior fixings allow Luma to be secured internally for an added layer of security.



Slimline modern profile with sleek seamless glazing Exclusive to Luma

Luma's sleek aluminium frame and unique glazing tape mean there are no chunky frames or painted borders. And there are no bars across the glass to impede your view either. The inside is beautifully finished with a PVC plasterboard trim. The result is minimal framework and maximum daylight.

(Integral drainage system

The outer frame includes a unique drainage system that allows moisture to drain away outside for added reassurance.

High performance self-cleaning glass
Luma features self-cleaning glass. It has a
special coating that uses UV rays to break
down organic matter on the surface, which
then washes away when it rains. So, the glass
stays cleaner for longer, and the need for
regular washing is significantly reduced.



 $\mathbf{3}$

COLOUR YOUR WORLD

Available in

square and rectangular designs

Luma flat rooflights are made to measure, allowing you to create a rooflight that perfectly fits your space and style. Square designs range from 500 x 500mm to 1400 x 1400mm, and rectangular designs from 500mm wide up to 3000mm projection.1

Add just one rooflight, or consider adding two or more for a large extension. Luma flat rooflights are suitable for many projects, such as existing or new flat roof extensions, garage conversions, new builds and even garden rooms.

Frame colours



ΜΔΤΤ

BLACK



WHITE

RAL9003



ANTHRACITE

GREY

RAL7016



COLOUR

Glass options

BLUE







CLEAR

As an upgade to the glass you can have ceramic boarder adding, this really gives a premium finish as it conceals the frame inside and gives a crisp black board around the Luma.

Weather-resistant powder-coated frame

Luma is built to withstand everything the British weather can throw at it. Its aluminium frame is powder coated to Qualicoat Seaside standards for durability and has a UV-resistant, weathertight seal. It also comes in a choice of finishes to complement your home. Opt for a standard Matt



- 1. Subject to maximum glass area of: Double (with ceramic) 2.5m sq. Triple (with ceramic) 2.5m sq. Double (without ceramic) 3.5m sq. Triple (without ceramic) 2.85m sq.
- 2. Extended lead times apply. 3. Installation at 5° pitch is recommended

May also be subject to Eurocell's handling restrictions.

Future Homes Ready

Building Regulations are changing. In 202 requires all new homes to be future-proofed with low-carbon heating and world-leading levels of energy efficiency. So, we've designed Luma flat rooflights to be Building Regulations compliant. Not just for now but for the future too.

Are you an

Easy to install and delivered straight to

Luma flat rooflights are made to order in our factory, then delivered straight to site. They're easy to install, helping you complete the job quickly, with no fuss and no mess.

Our service promise to you

We know how important it is to you to keep your customers happy. That's why we take great pride in consistently providing a friendly, approachable service to make finding and getting what you and your customers need quick and easy.

Made-to-measure

Can be sized from 500 x 500mm up to 1400 x 3000mm.¹ Ask us for a quote.

2-5° installation pitch

Flexible installation options to minimise pooling of water.3



Here's how we help:



Quotes in under 1 hour

There's no waiting around. Just call, drop us an email or fill in the contact form on our website to request a quote, and we'll respond within an hour.4



Lead times to suit you

Tell us when you need the products to be on site, and we'll ensure they're there at the right time.



Order checking

Our orders are thoroughly checked prior to delivery, allowing you to get on with installing Luma right away.



Technical support line

Luma flat rooflights are easy to install, but if you need help, our expert technical team are just a phone call away.

- 3. Installation at 5° pitch is recommended
- 4. Applies within normal office working hours: Mon-Fri 8.30 17.00

ABOUT EUROCELL

Our high quality

Standards

Eurocell plc is the UK's leading manufacturer, distributor and recycler of PVC window, door, conservatory and roofline systems, offering the widest product range of any single brand.

- All Eurocell products are manufactured to stringent specifications in a carefully controlled environment where high standards can be maintained and guaranteed. To give customers the assurance that all Eurocell products meet the highest standards, we have achieved accreditations from leading UK certification bodies.
- Eurocell products meet the requirements of current Building Regulations, and exceed the standards set out in Part L1 and 2 Conservation of Fuel & Power (Windows).
- As new regulations are introduced, Eurocell remains committed to meeting and exceeding these ever more demanding standards, so that we continue to set the quality benchmark for the building plastics industry.



Peace of mind

included as standard



10-years guarantee on skypod lantern roof profile



10-years guarantee on luma laminated rigid PVC-U products



10-years guarantee on the glass



eurocell.co.uk



